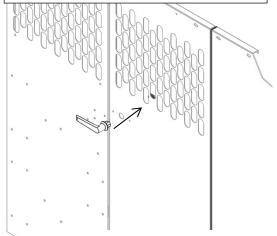
Holman

Partition Handle Instruction


Viewed from passenger compartment



1. Inserting passenger compartment handle into pre-drilled hole on middle door panel.

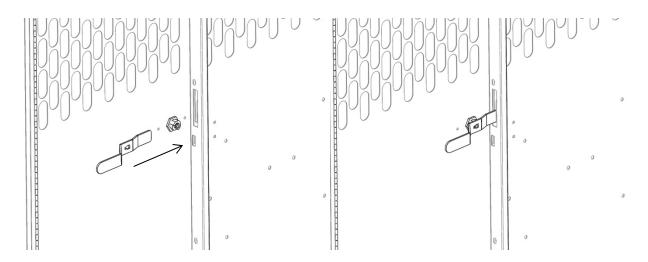
Viewed from cargo compartment

Viewed from cargo compartment



2. Inserting hex head securing ring onto cargo compartment handle.

Viewed from cargo compartment



3. Inserting cargo compartment handle into opening slit on the middle door panel and aligning with the screw hole on the passenger compartment handle.

4. Final Handle Bar Assembly